

Description

Composite porcelain tile was inspired by the basic principles of mixing and molding clay with water. This mixture is then pressed into timber frames to solidify. This age-old technique was rediscovered by studying ancient building methods, leading to a new surface that exudes an eternal allure.

Colors











Technical Data

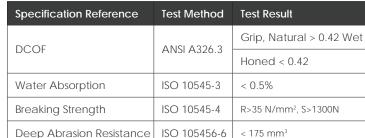
Lead Time

8-10 Weeks

Finish & Thickness

Finish varies per size and color – Refer to Color • Size • Finish Matrix

Grip, Honed, Natural | 6mm, 8mm, 9mm



Location

Italy

Body Type	Shade Variation
Unglazed Porcelain	V2




Clay





Compressed





 $Paver\ options\ available.\ Contact\ info@creative materials corp. com\ or\ your\ consultant\ for\ more\ information.$





Mosaics

Connect Mosaic on 12" x24" x9mm Natural





White & Black

Sand & Brown

Taupe & Brown

Clay & Sand

Mist & White


2"x2" Mosaic on 12"x12"x9mm Natural















White



Black

Mosaics

Semioval Mosaic on 8"x16"x9mm Natural





Mist & White

Clay & Sand



Clay & Sand

Mist & White

Random Strip Mosaic on 12"x24"x9mm Natural





Black

Color • Size • Finish Matrix

Color — Size & Thickness							
	White	Sand	Taupe	Clay	Brown	Mist	Black
12" x24" x9mm	Grip Natural	Grip Natural	Grip Natural	Natural	Natural	Natural	Natural
24" x24" x9mm	Natural	Natural	Natural	Natural	Natural	Natural	Natural
24" x48" x9mm	Grip Natural	Grip Natural	Grip Natural	Natural	Natural	Natural	Natural
48" x48" x8mm	Natural	Natural	Natural	Natural	Natural	Natural	Natural
Gauged 48"x110"x6mm	Natural	Natural	Natural			Natural	
Bullnose 3"x24"x9mm	Natural	Natural	Natural	Natural	Natural	Natural	Natural
Stairtread With Mitered Edge 13"x48"x9mm	- Natural	Natural	Natural	Natural	Natural	Natural	Natural
Stairtread Corner Left or Right 13"x48"x9mm	Natural	Natural	Natural	Natural	Natural	Natural	Natural

Paver options available.

Contact info@creativematerialscorp.com or your consultant for more information.

Chart indicates available size, color, finish and thickness options. Shaded block indicates not available. Sizing is nominal for field tile, trims, and decors.





Color • Size • Finish Matrix

Color — Size & Thickness				
	White Compressed	Sand Compressed	Taupe Compressed	
12"x24"x9mm				
24"x24"x9mm				
24"x48"x9mm	Honed Natural	Honed Natural	Honed Natural	
48" x48" x8mm	Natural	Natural	Natural	
Gauged 48"x110"x6mm	Natural	Natural	Natural	
Bullnose 3"x24"x9mm	- Natural	Natural	Natural	
	ivaturar	ivaturar	Natural	
Stairtread With Mitered Edge 13"x48"x9mm	Network		Natural	
	- Natural	Natural		
Stairtread Corner Left or Right 13"x48"x9mm	Notural	Notural	Natural	
	Natural Natural	Natural	ivatulal	

Paver options available.

Contact info@creativematerialscorp.com or your consultant for more information.

Chart indicates available size, color, finish and thickness options. Shaded block indicates not available. Sizing is nominal for field tile, trims, and decors.



